Name:	 	
Date of Birth :		
Age :		
School:		
Date:		

#### Show me how you tie your shoelaces



Can you show me your left hand?
Can you show me your right foot?
How long can you stand still for?

#### Show me how you tie your school tie



#### To write with I use my ...... (please circle)

Left Hand



**Right Hand** 



- 1) Can you draw a number 8 in the air using your hand?
- 2) Can you state the months of the year to me? January ...... etc etc
  - 3) Can you say the alphabet to me?
  - 4) Can you count backwards from 20 please.

# Draw a clock with hands and numbers in the box opposite

#### Telling the time

Can you tell the time on a digital clock?

03.45

Can you tell the time on a 24 hour clock?

14:20

18:40

22:30

Can you tell the time on an analogue clock?

Show me a demonstration of 6 o'clock and 3.15pm



Draw a house in the box below	Draw a person in the box below

#### Ruler skills

Use a ruler to draw a line and measure it.


How long is it ..... cms.

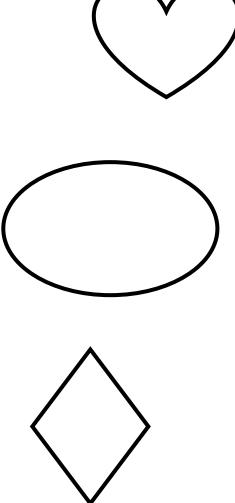
Draw over these lines with a ruler using a coloured pen

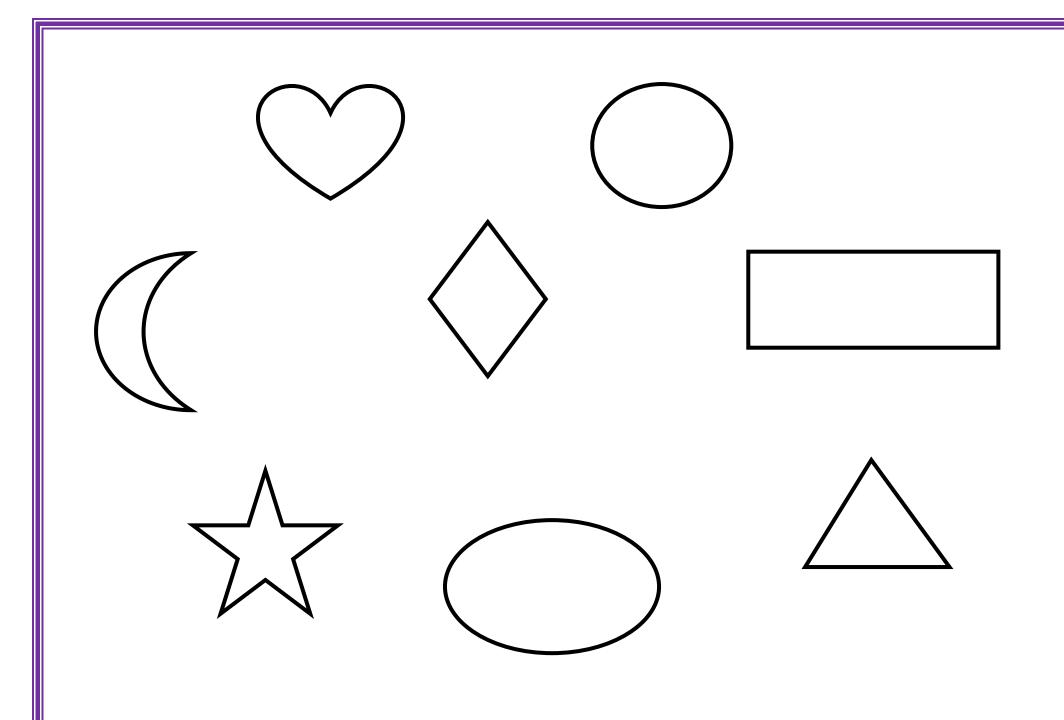


## Can you copy the images into the boxes below.

1. 2. 3. 4. 2. 3. 1. 4. Cut out the shapes below and glue them over the top of the shapes on the last page







### **Teacher Assessment sheet**

Equipment required: pen, pencils, coloured pencils, stopwatch, glue and scissors.

Make notes during each task student is given.

TASK	OBSERVATIONS MADE
Knows their date of birth	
Knows today's date	
Shoes laces	
School tie	
Left hand	
Right foot	
Standing still	Record time
Left/right handed	
Drawing a number 8	
Months of the year	

TASK	OBSERVATIONS MADE
Alphabet	
Counting backwards	
Drawing of a clock	
Time – 03.45	
Time - 14.20	
Time - 18.40	
Time - 22.30	
Analogue clock time	
Demonstrate 6 o'clock	
Demonstrate 3.15am	
Drawing of a house	
Drawing of a person	

TASK	OBSERVATIONS MADE
Ruler skills	
Drawing of image 1	
Drawing of image 2	
Drawing of image 3	
Drawing of image 4	
Cutting skills	
Matching shapes	
Gluing shapes	